

### Table of Contents

Digital submission of bachelor's or master's thesis in WISEflow	
Upload the signed form "Confidential thesis"	
Choose if you are writing the thesis alone, or together with another student	2
Upload the thesis	
Fill in cover sheet	3
Submit thesis	4
Questions and problems with handing in WISFflow	5

## Digital submission of bachelor's or master's thesis in WISEflow

Log in to http://no.wiseflow.net/nmbu with you NMBU/Feide user account. You should see your thesis course in the flow overview when you log in.

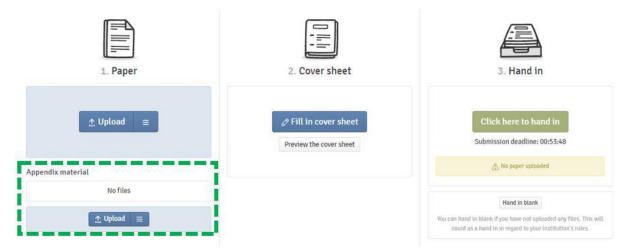


# Upload the signed form "Confidential thesis"

If your thesis is confidential, you have to upload the signed form "Confidential thesis" under "Appendix material". The signed form is also to be send to <a href="wiseflow@nmbu.no">wiseflow@nmbu.no</a> four (4) weeks before deadline before submitting your thesis. You have to also tick the question "Is the thesis confidential or should have delayed publishing?" and "Can the thesis be published in NMBU's science archive?".



### Here is how to submit the signed form to wiseflow:



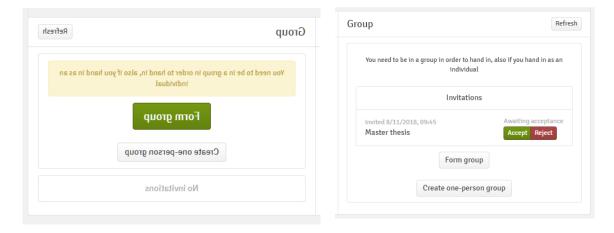
#### Choose if you are writing the thesis alone, or together with another student

To start, you have to choose if you are writing the thesis alone, or in a group.

If you are writing alone, click the 'Create one-person group' button.

If you are writing together with another student, click the 'Form group' button, and choose the student(s) to add to your group. The student(s) you add to your group will have to log in to WISEflow to confirm that they should be a part of the group, before you can submit the thesis.

When you have created a group, either one-person or with other students, you are ready to hand in the thesis.



#### Upload the thesis

Before submitting, you need to upload the PDF file with your thesis under 'Paper'. The thesis must be saved as a pdf file.









### Fill in cover sheet

Thesis title*	Copy the thesis title from thesis paper.
The thesis title has to be identical to the title written on the thesis itself. If the thesis is not written in English the title can be written in «Thesis title in English" in addition.	
Thesis title in English	Copy thesis title in English from the thesis is
Write the papers title in English if the thesis is not written in English originally-	your thesis is not originally written in English.
Summary*	Copy the summary from the thesis
Summary in English	Copy the English summary from the thesis if
Fill in if the paper is not written originally in English.	it isn't originally written in English.
Name of supervisor(s)*	Write in the full name of the supervisor(s).
One supervisor pr. Line.	
Should the thesis have delayed publication?	Choose one (1) answer:
With delayed publication, metadata such as the thesis title, abstract, and author's name will be published	□ No □ 1 year
after the selected number of years.  The thesis itself and any attachment files will be published after the selected number of years if you answer "yes" to the preceding questions. If the thesis should have delayed publication the contract must be send to wiseflow@nmbu.no 4 weeks before submission.	□ 2 years
	☐ 3 years
	☐ 4 years
	□ 5 years
	□ 6 years
	□ 7 years
	□ 8 years
	□ 9 years
	□ 10 years

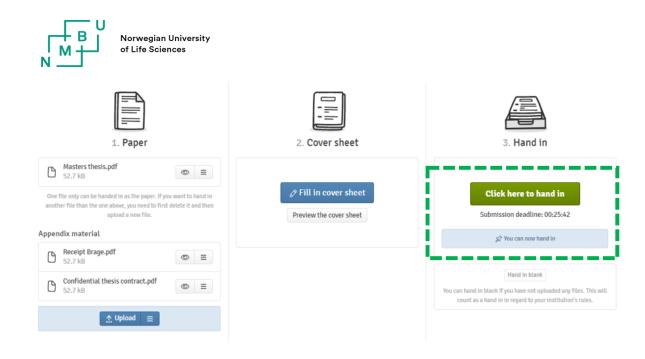


Can the thesis be published in NMBU's open knowledge archive?	Choose one (1) answer:
If you answer yes, you simultaneously accept the terms of the publishing agreement.	
If you answer no, the thesis itself will be exempt, but metadata such as the thesis title, abstract, and author's name will still be published.	
Does the thesis contain confidential information?	Choose one (1) answer:
If the thesis contains confidential information, the	□ Yes
thesis itself will be exempt, but metadata such as the thesis title, abstract, and author's name will still be published.	□ No
Should attachment files also be published?	Choose one (1) answer:
	□ Yes
	☐ No, the attachments should not be published.
	☐ The thesis has no attachment files.
Language*	Choose one (1) language:
	□ Norwegian (bokmål)
	☐ Norwegian (nynorsk)
	□ English
	☐ Swedish
	□ Danish

### Submit thesis

Please note that the thesis is **not submitted** when uploaded. You also have to confirm that the uploaded file(s) should be submitted by clicking the green 'Hand in' button.

If you are in a group with other student(s), only one of you have to upload and submit the thesis.



When the thesis is submitted, you will see that it changes status to 'Handed in'. After the submission, you cannot withdraw your thesis. If you want a receipt for submission, you can get this on email.



Questions and problems with handing in WISEflow Kontakt via nettskjema